20 Smart Dog Tricks You Can Teach Your Dog: A Comprehensive Dog Training Guide

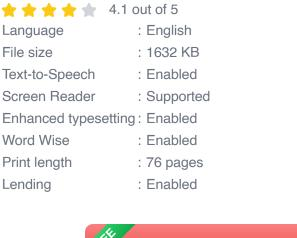
Dogs are incredibly intelligent creatures with an eagerness to please their owners. They are capable of learning a wide range of tricks that can provide both entertainment and mental stimulation. This article will delve into 20 smart dog tricks that you can teach your furry companion, along with step-by-step instructions and helpful tips. Whether you're a first-time dog owner or a seasoned trainer, these tricks are sure to impress your dog and strengthen your bond.

1. Shake a Paw

This is a classic trick that most dogs can master quickly.



Dog Training: 20 Smart Dog Tricks You Can Teach Your Dog (Dog Training Book Book 1) by Shannon O'Bourne





1. Hold a treat in your closed hand and place your dog's paw on top of it.

- 2. Say the cue word "shake" and open your hand, allowing your dog to take the treat.
- 3. Repeat steps 1 and 2 until your dog associates the cue word "shake" with lifting its paw.

Alt Attribute: Dog lifting paw for "shake" trick

2. Sit

Teaching your dog to sit is essential for good obedience and behavior.

- 1. Hold a treat in front of your dog's nose and slowly move it backward over its head.
- 2. As your dog's bottom touches the ground, say the cue word "sit" and give it the treat.
- 3. Practice this exercise in various locations and with distractions to reinforce the command.

Alt Attribute: Dog sitting on command

3. Stay

This trick builds upon the "sit" command and teaches your dog to remain in place.

- 1. Have your dog sit and hold a treat in front of its nose.
- 2. Slowly step back while saying the cue word "stay" and keeping the treat in place.

3. Gradually increase the distance and duration of your dog's stay, rewarding it for its patience.

Alt Attribute: Dog staying in place on command

4. Come

The "come" command is crucial for safety and obedience.

- 1. Attach a long leash to your dog's collar and allow it to explore a safe area.
- 2. Call your dog's name and say the cue word "come." Gently tug on the leash if necessary.
- 3. Reward your dog with a treat and praise when it comes to you.

Alt Attribute: Dog coming to its owner on command

5. Roll Over

This trick requires patience and coordination.

- 1. Have your dog lie down and hold a treat in front of its nose.
- 2. Move the treat slowly over its head and towards its shoulder.
- 3. As your dog follows the treat, gently guide its body over until it rolls onto its back.

Alt Attribute: Dog rolling over on command

6. Play Dead

This entertaining trick is perfect for impressing your friends.

- 1. Have your dog lie down and hold a treat in front of its nose.
- 2. Slowly lower the treat towards the ground while saying the cue word "play dead."
- 3. As your dog follows the treat, gently push its body down and close its eyes.

Alt Attribute: Dog playing dead on command

7. Jump Through a Hoop

This trick requires a training hoop and some agility.

- 1. Hold the hoop in front of your dog at a low height.
- 2. Have your dog jump through the hoop by luring it with a treat or toy.
- 3. Gradually raise the height of the hoop as your dog becomes more proficient.

Alt Attribute: Dog jumping through a hoop on command

8. Fetch

This classic game is not only fun but also great for exercise.

- 1. Throw a ball or toy for your dog to chase.
- 2. When your dog brings the object back to you, say the cue word "fetch" and reward it with praise or a treat.

3. Practice in various locations to improve your dog's retrieval skills.

Alt Attribute: Dog fetching a ball on command

9. Wave

This adorable trick is sure to melt hearts.

- 1. Hold a treat in front of your dog's nose.
- 2. Slowly move the treat up and down in front of its face.
- 3. As your dog's paw follows the treat, gently guide it into a waving motion.

Alt Attribute: Dog waving its paw on command

10. High Five

This friendly gesture is a fun way to interact with your dog.

- 1. Hold your hand out in front of your dog at a comfortable height.
- 2. Lure your dog to raise its paw by holding a treat in your other hand.
- 3. As your dog's paw touches your hand, say the cue word "high five" and give it the treat.

Alt Attribute: Dog giving its owner a high five

11. Speak

This trick allows your dog to express its excitement or opinions.

- 1. Hold a treat in front of your dog's nose.
- 2. Say the cue word "speak" and wait for your dog to bark.
- 3. As soon as your dog barks, give it the treat and repeat the process.

Alt Attribute: Dog barking on command

12. Spin

This spinning trick is both entertaining and visually appealing.

- 1. Have your dog stand in front of you.
- 2. Hold a treat in front of its nose and slowly move it in a circular motion.
- 3. As your dog follows the treat, gently guide its body into a spin.

Alt Attribute: Dog spinning on command

13. Bow

This respectful trick is perfect for special occasions.

- 1. Hold a treat in front of your dog's nose.
- Slowly lower the treat towards the ground while saying the cue word "bow."
- 3. As your dog's head touches the ground, give it the treat and praise.

Alt Attribute: Dog bowing on command

14. Beg

This charming trick is sure to make you smile.

- 1. Hold a treat in front of your dog's nose.
- 2. Slowly raise the treat over your dog's head while saying the cue word "beg."
- 3. As your dog stands up on its hind legs, give it the treat and praise.

Alt Attribute: Dog begging on command

15. Play Hide-and-Seek

This interactive trick is a great way to bond with your dog.

- 1. Hide in a place where your dog can see you.
- 2. Say the cue word "hide-and-seek" and wait for your dog to find you.
- 3. When your dog finds you, give it a treat and praise.

Alt Attribute: Dog playing hide-and-seek with its owner

16. Roll Out the Red Carpet

This trick will make your dog feel like a star.

1. Unroll a small red carpet on the floor.


- 2. Lure your dog onto the carpet by holding a treat in front of it.
- 3. As your dog walks across the carpet, say the cue word "roll out the red carpet" and give it the treat.

Alt Attribute: Dog rolling out a red carpet on command

17. Dance

This trick will get your dog moving and grooving.


1. Put on some music your dog enjoys.



Dog Training: 20 Smart Dog Tricks You Can Teach Your Dog (Dog Training Book Book 1) by Shannon O'Bourne

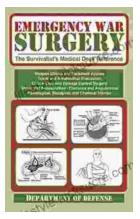
🚖 🚖 🚖 🚖 4.1 out of 5	
Language	: English
File size	: 1632 KB
Text-to-Speech	: Enabled
Screen Reader	: Supported
Enhanced typesettin	ng : Enabled
Word Wise	: Enabled
Print length	: 76 pages
Lending	: Enabled





Unveiling the Hidden Gem: Moon, Virginia - A Washington DC Travel Guide

Nestled within the picturesque Loudoun Valley, just a stone's throw from the bustling metropolis of Washington DC, lies a charming town called Moon, Virginia....



The Ultimate Survivalist's Medical Guide: A Comprehensive Review of The Survivalist Medical Desk Reference

In the realm of survivalism, medical knowledge stands as a paramount skill. The ability to diagnose and treat injuries and illnesses in remote or...